



# **Multi-Donor Trust Fund Office**

# Semi Annual Progress Report and **Funding Framework**

**UN-REDD Programme Policy Board Washington DC November 2010** 



# Financial Highlights as of 30 June 2010

- Pledges increased by US\$30 million from Norway to US\$ 60 million
- An additional US\$23 million allocated to 4 joint programmes
- Transfers increased from US\$16 million to US\$29 million
- Average expenditure rate of 46%





## **Current Status**

### Multi-Donor Trust Fund Office GATEWAY

Return to standard view





### **Donor Contributions**

Data as of 3 Nov 2010 6:00 PM GMT

Covering from 2008 to 2010

Fund UN-REDD Programme Fund

Start date 2008 End date 2010

Contributor/Partner	Commitments (real-time)	Deposits (real-time)	Deposit rate (real-time)		
DENMARK, Government of	7,940,395	1,917,398	24.1%		
NORWAY, Government of	84,406,889	84,406,889	100.0%		
Totals					
	92,347,284	86,324,287	93.5%		





# **Amount transferred**

### Multi-Donor Trust Fund Office GATEWAY

Return to standard view





### MDTF Projects

Data as of 3 Nov 2010 6:00 PM GMT All amounts in US\$ Fund UN-REDD Programme Fund

Project ID ▲	Project descr. \$	Approved budget (real-time)	Transfers (real-time)	Expenditure (annual)	Delivery rate (annual)
00070986	UN-REDD International Support	13,325,582	13,325,582	5,929,702	44.5%
00071391	UN-REDD-DRC-01 Programme de De	7,383,200	7,383,200	435,632	5.9%
00072449	UN-REDD Vietnam	4,384,756	4,384,756	569,847	13.0%
00073509	UN-REDD Indonesia	5,644,250	5,644,250	0	0.0%
00073510	UN-REDD Programme Panama	5,300,000	0	0	
00073511	UN-REDD Programme Tanzania	4,280,000	4,280,000	0	0.0%
00073984	UN-REDD PNG Quick Start Progra	2,585,034	0	0	
00074797	UN-REDD Programme Bolivia	4,708,000	0	0	
00074834	UN-REDD Zambia	4,490,000	1,685,193	0	0.0%
00076111	UN-REDD International Support	8,688,584	8,688,584	0	0.0%
Totals					
		60,789,406	45,391,565	6,935,181	15.3%



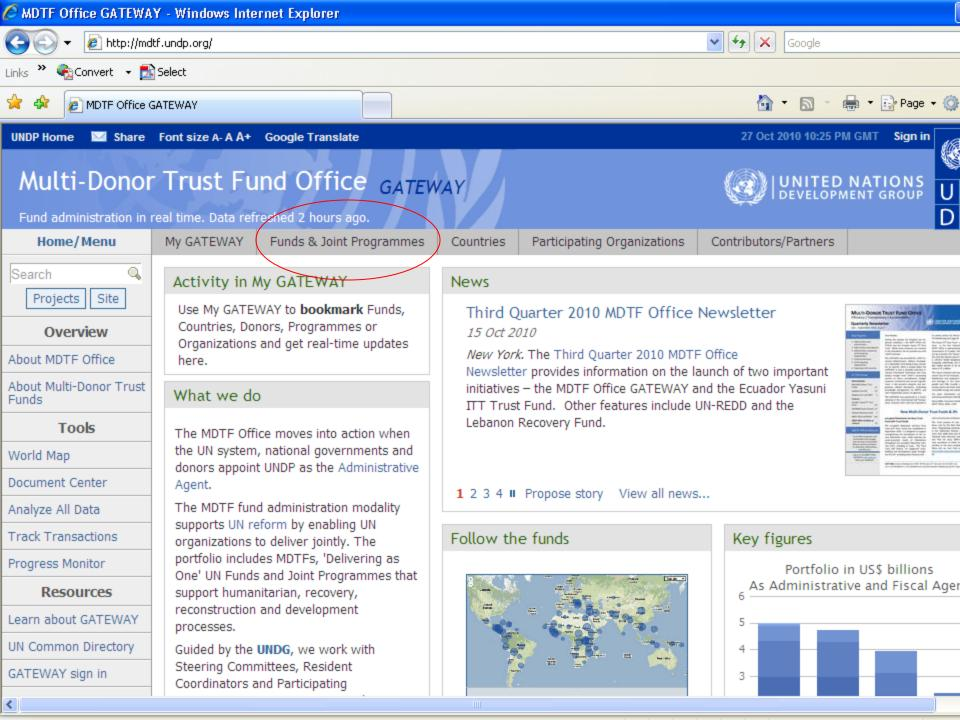


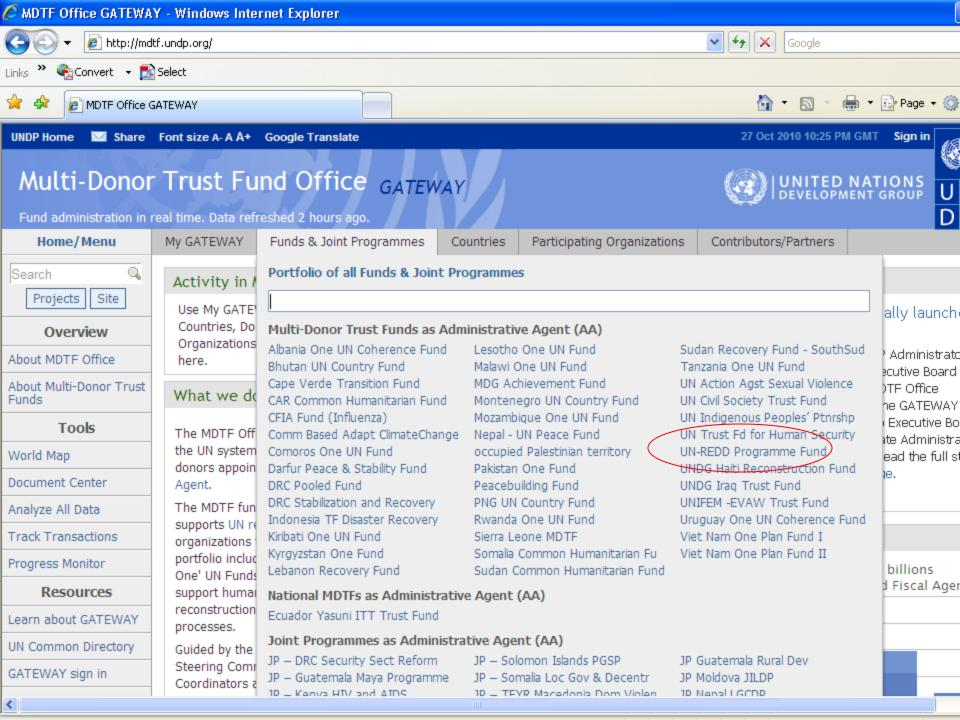
# **MDTF Office Gateway**

 'Real time' information on transfers from MDTF Office—new look and feel

Accessing information

Fund level and project level





### Multi-Donor Trust Fund Office GATEWAY

Fund administration in real time. Data refreshed 1 hour 27 minutes ago.

Home/Menu

My GATEWAY

Funds & Joint Programmes

Countries

Participating Organizations

Contributors/Partners

Trust Fund Factsheet

Tools for » UN-REDD Programme Fund

In Focus

UN-REDD Programme Fund Reports

- UN-REDD Programme Fund 2009 Annual Progress Report
- UN-REDD Programme Fund 2009 Certified Financial Statement

UN-REDD Programme Fund News

\* UN-REDD Programme Newsletter

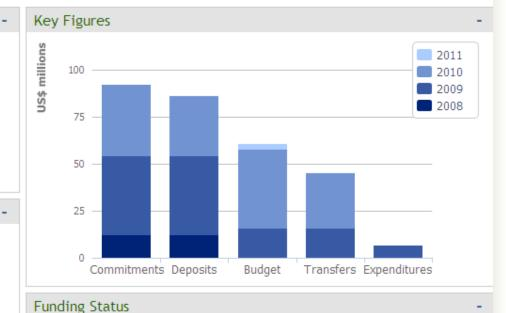
Gallery

II Prev Next



To coincide with the 10th Conference of the Parties of the Convention on Biological Diversity in Nagoya in October 2010, the UN-REDD Programme added new materials on the biodiversity and ecosystem benefits of REDD+ on un-redd.org.

About Overview



Values in US\$



noticed form newspapers needs and

Total as of

Deposits 86,324,287 Interest (from Fund) +778,494Interest (from Participating Organizations)

2010 🕶

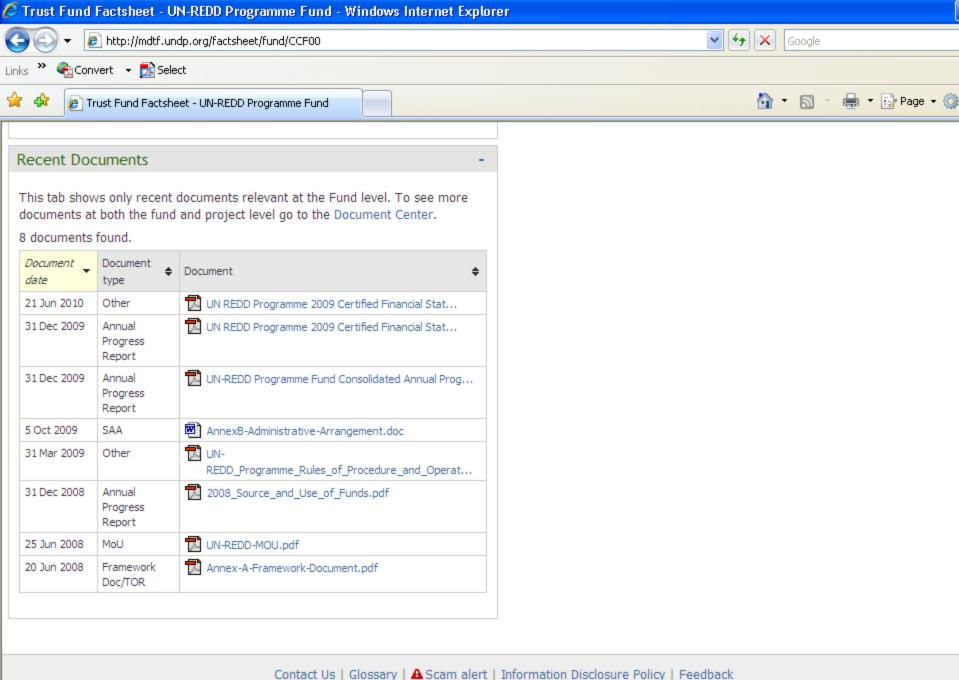
Total source of funds

Transferred to Participating Organizations 45,391,565

Internet

**100%** 

87,102,782



<



workshop in October 2010 exploring the biodiversity benefits of REDD+ in Nairobi.

### About

### Overview

Deforestation and Forest Degradation in Developing Countries (UN-REDD Programme) is a collaboration between FAO, UNDP and UNEP. A multi-donor trust fund was established in July 2008 that allows donors to pool resources and provides funding to activities towards this programme.

The United Nations Collaborative Programme on Reducing Emissions from

The Intergovernmental Panel on Climate Change (IPCC) estimates that the cutting down of forests is now contributing close to 20 per cent of the overall greenhouse gases entering the atmosphere. Forest degradation also makes a significant contribution to emissions from forest ecosystems. Therefore there is an immediate need to make significant progress in reducing deforestation, forest degradation, and associated emission of greenhouse gases.

The United Nations Framework Convention on Climate Change (UNFCCC) agenda item on "Reducing emissions from deforestation in developing countries and approaches to stimulate action" was first introduced at the Conference of the Parties (COP11) in December 2005 by the governments of Papua New Guinea and Costa Rica, supported by eight other Parties. The challenge was to establish a functioning international REDD finance mechanism that can be included in an agreed post-2012 global climate change framework. Progress has been made and the need to meet the challenge is now reflected in the Bali Action Plan and the COP13 Decision 2/CP.13. A functioning international REDD finance mechanism needs to be able to provide the appropriate revenue streams to the right people at the right time to make it worthwhile for them to change their forest resource use behaviour.

In response to the COP13 decision, requests from countries, and encouragement from donors, FAO, UNDP and UNEP have developed a collaborative REDD programme. The UN-REDD Programme is aimed at tipping the economic balance in favour of sustainable management of forests so that their formidable economic

### **Funding Status**

2010 🕶 Total as of Values in US\$



47.3%

### Funds with Administrative Agent

Balance with Administrative Agent	40,847,974	
Total use of funds		- 46,254,808
Bank Charges	+ 0	
Direct Cost	+ 0	
Administrative Agent Fee	+ 863,243	
Refunds from Participating Organizations	- 0	
Transferred to Participating Organizations	45,391,565	
Total source of funds		87,102,782
Interest (from Participating Organizations)	+ 0	
Interest (from Fund)	+ 778,494	
Deposits	86,324,287	

### Funds with Participating Organizations

As a percentage of deposits

Transferred to Participating Organizations	45,391,565	
Total resources		45,391,565
Participating Organizations' Expenditure	6,935,181	
Refunds from Participating Organizations	+ 0	
Total expenses		- 6,935,181
Balance with Participating Organizations		38,456,384
As a percentage of transfers		84.7%

Total Balance of Funds 79,304,357 As a percentage of deposits 91.9%





Return to standard view



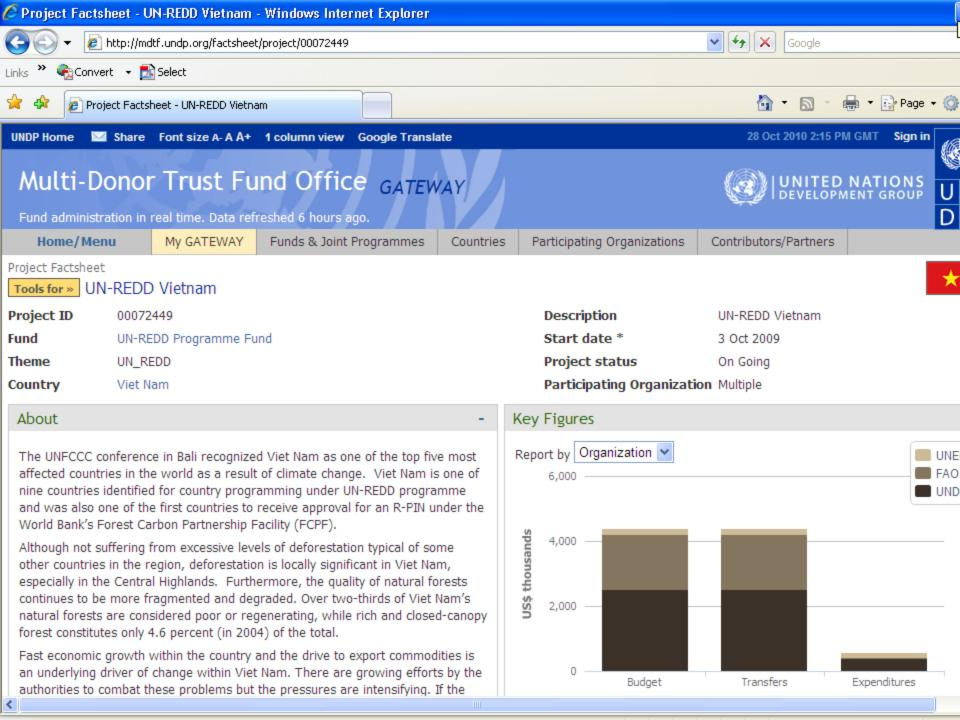


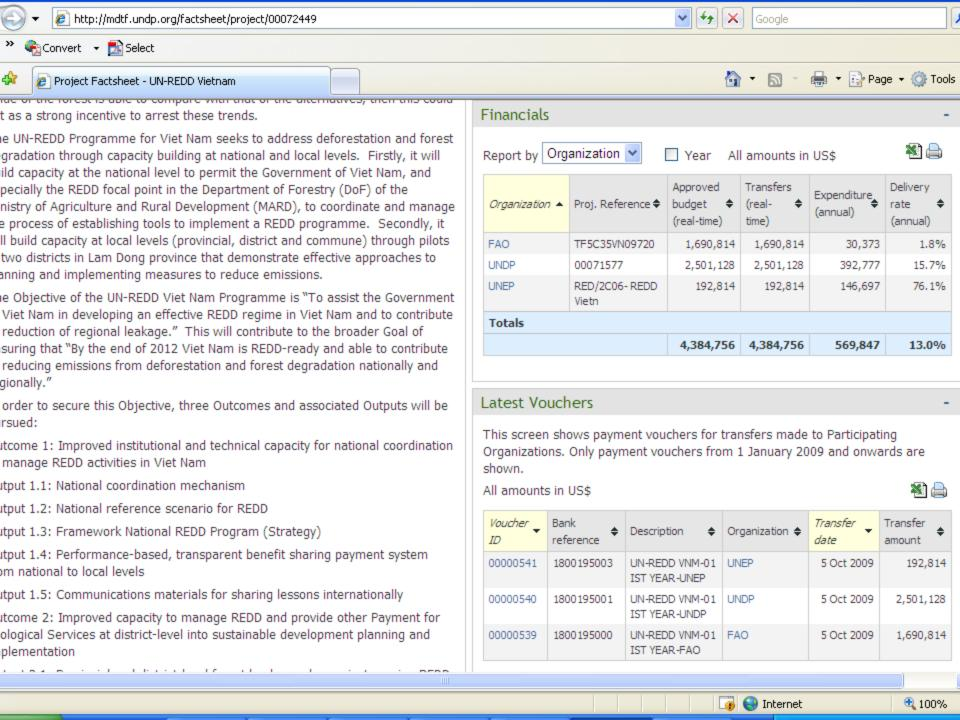
### MDTF Projects

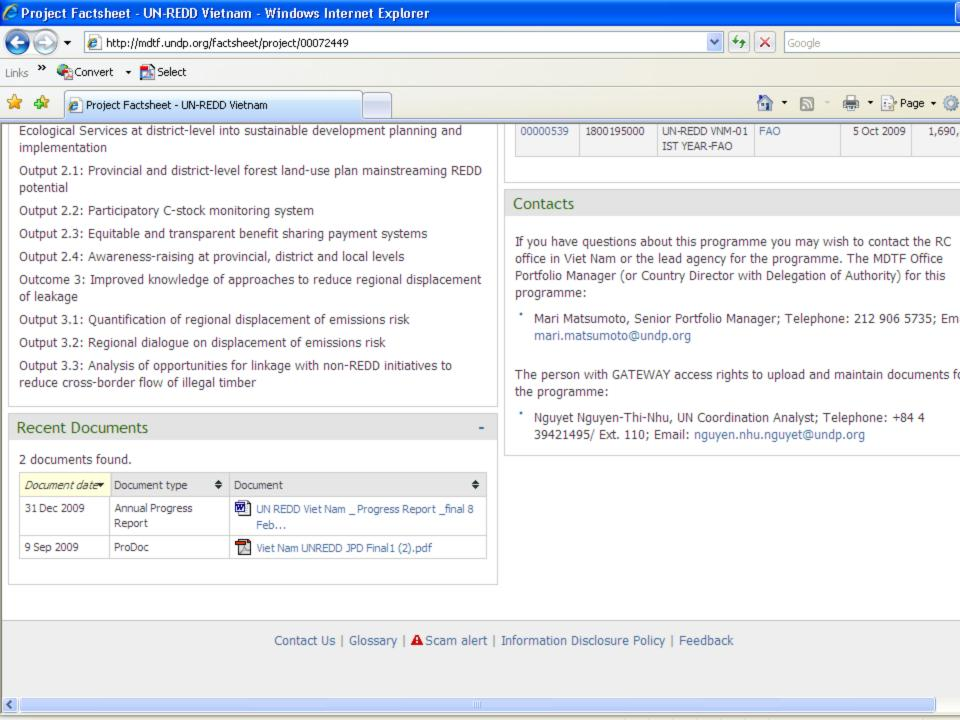
Data as of 3 Nov 2010 6:00 PM GMT All amounts in US\$

Fund UN-REDD Programme Fund

Project ID ▲	Project descr.	Approved budget (real-time)	Transfers (real-time)	Expenditure (annual)	Delivery rate (annual)
00070986	UN-REDD International Support	13,325,582	13,325,582	5,929,702	44.5%
00071391	UN-REDD-DRC-01 Programme de De	7,383,200	7,383,200	435,632	5.9%
00072449	UN-REDD Vietnam	4,384,756	4,384,756	569,847	13.0%
00073509	UN-REDD Indonesia	5,644,250	5,644,250	0	0.0%
00073510	UN-REDD Programme Panama	5,300,000	0	0	
00073511	UN-REDD Programme Tanzania	4,280,000	4,280,000	0	0.0%
00073984	UN-REDD PNG Quick Start Progra	2,585,034	0	0	
00074797	UN-REDD Programme Bolivia	4,708,000	0	0	
00074834	UN-REDD Zambia	4,490,000	1,685,193	0	0.0%
00076111	UN-REDD International Support	8,688,584	8,688,584	0	0.0%
Totals					
		60,789,406	45,391,565	6,935,181	15.3%











# **Funding Framework**

(In millions US\$, rounded)

	Deposited*	Allocated	Available
Un-earmarked	76,793,268	55,904,672	20,888,596
Earmarked	9,446,270	8,688,584	757,686

<sup>\*</sup> Deposits = Deposited –AA fee + interest